

BAL BHARATI PUBLIC SCHOOL, PITAM PURA

HOLIDAYS HOMEWORK CLASS -2 (2020-21)

89

89

39

8

8

S

80

800

S

3

S

80

80




Hello Children,

You must be tired of your virtual classes . So its the time to relax and rejuvenate your energy for the next round of learning. It is the time to take a small break.

Yes, finally the summer break 2020 is here, offering opportunity for self care, love and relaxation.

Here are the ways by which you can make your holidays fun and learning at the same time.



READING / FUN TIME

S0

- A. Read from colourful and illustrated story books (English and Hindi) to develop our language skills.
- B. Read the newspaper every day. Try to grasp new words and build your vocabulary.



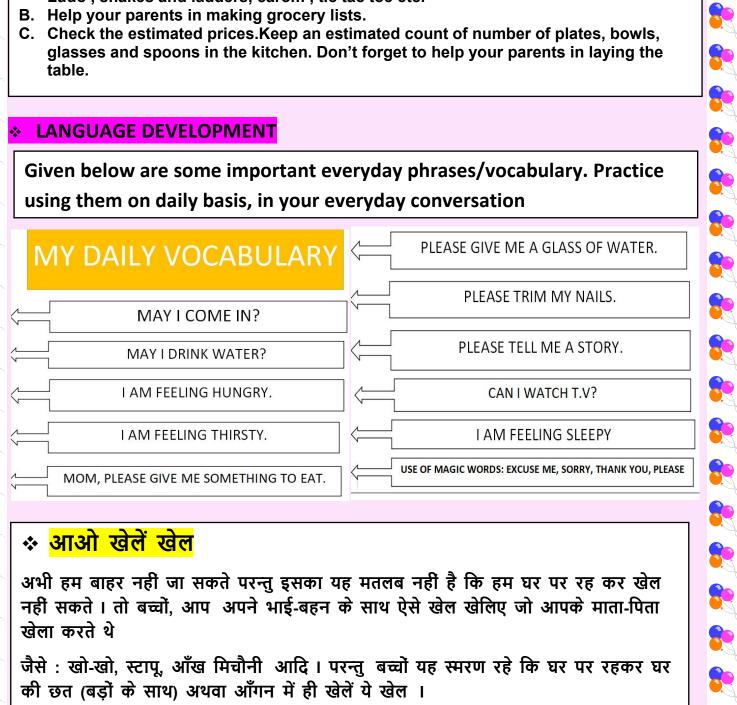
89

INCULCATE(SHARE) RESPONSIBILITY

- Spend quality time with your parents. Try to add your score mentally while playing Ludo, snakes and ladders, carom, tic tac toe etc.
- B. Help your parents in making grocery lists.
- C. Check the estimated prices. Keep an estimated count of number of plates, bowls, glasses and spoons in the kitchen. Don't forget to help your parents in laying the table.

LANGUAGE DEVELOPMENT

Given below are some important everyday phrases/vocabulary. Practice using them on daily basis, in your everyday conversation



आओ खेलें खेल

अभी हम बाहर नहीं जा सकते परन्तु इसका यह मतलब नहीं है कि हम घर पर रह कर खेल नहीं सकते । तो बच्चों, आप अपने भाई-बहन के साथ ऐसे खेल खेलिए जो आपके माता-पिता खेला करते थे

जैसे : खो-खो, स्टापू, आँख मिचौनी आदि । परन्तु बच्चों यह स्मरण रहे कि घर पर रहकर घर की छत (बड़ों के साथ) अथवा आँगन में ही खेलें ये खेल ।

Dear Children,

We all are at home.

NO OUTINGS, NO VISITING OF DIFFERENT PLACES, NO DIFFERENT CUISINES AND NO DIFFERENTZ PHOTOGRAPHS OR SELFIES, this vacation.


9

Don't worry we will try to make these vacations more interesting and more informative with the help of E-TOURING: SIKKIM

We will take an E-TOUR of the given state and will perform the related tasks.

So lets pack our laptops or mobiles and be ready for the beautiful journey of

North East India- SIKKIM







Task 1 - BE A REPORTER (MICROSOFT OFFICE WORD + VIDEO LINK)

 Make a Video OR work in the scrap file (only if video making is not possible), interview your family members as members of the state you are visiting. 80

S0

80

80

80

89

89

89

89

80

80

89

80

2. Use the interview sheet attached.

- 3. Interview sheet to be submitted in hard copy as well.
- 4. Follow detailed instructions given in the table below.

TASK 2 -दिए गए राज्य की कोई लोक कथा सुनें या पढ़ें । (MICROSOFT OFFICE PPT) उस राज्य से सम्बंधित कोई भी स्व रचित कविता (६-८ पंक्तियाँ) PPT में लिखें ।

TASK 3 - MANAGING OUR ACCOUNTS. (MICROSOFT OFFICE WORD)

1. Create a list of all the items that you will like to buy from the state you are visiting. Mention the prices against their names.

You may also include the cost / fare/price of visiting the tourist places in the state.

2. Then expand the two and three digit numbers and write their number names, largest and smallest number too. (sample attached).

TASK 4- Lets learn and sing first two lines of the folk song representing the state you are visiting. Make it a part of your video. (add in the video link)

TASK 5 - Lets learn few steps of the traditional dance of the state you are visiting. Make it a part of your video. (add in the video link)

TASK 6 -Shopping time, Souvenirs, jewellery, showpieces, clothes, scarfs, bamboo items etc. etc. there are so many things we can shop (MICROSOFT OFFICE PPT/ add in the video link)

Lets draw or make any of these items with the material you have at home.

Eg: Creating a necklace using beads/popcorns/any other material available, A handmade sling bag,

A wooden handicraft item etc... (sample attached).

TASK 7 – Any trip would be incomplete without the selfie time. So here is the important task of your E TRIP. (MICROSOFT OFFICE PPT)

Make a collage on an A3/A4 sized sheet, depicting the state allotted to you. The collage should show the following –

The state map ,capital ,language , famous food, traditional dress, famous places ,music ,dance, festivals or any other special thing about the state.

EK BHARAT SHRESHTH BHARAT

Hello children,

We studied about our own Delhi in Lets Explore India and now we have learnt about the Sikkim in our E-TOUR.

let's revise the same with the help of the following table.

STATE	DELHI	SIKKIM
THINGS WE LEARNT	S. S	The Control of the Co
CAPITAL	,	
FAMOUS FOOD		
NAME OF THE TRADITIONAL		
DANCE		
MAIN PLACES FOR SHOPPING	0	
(ANY TWO ITEMS)		
WEATHER	1	
ANY TWO FAMOUS TOURIST		
PLACES		
IT IS SITUATED IN WHICH		
PART OF INDIA		
COMMON LANGUAGES		
SPOKEN HERE		
STATEANIMAL		

Kindly note: For Delhi we can take help from the connected classroom module of DELHI.

TASK ATTACHMENTS

S0

S

S

0

S

0

	Date:			
	Place:			
	Interviewer:(Your name)			
Paste your picture in the state dress	Today I'm Interviewing (name of member) who has travelled/ is from Sikkim.			
(only for scrap file)				
Q. What was your E- TRIP d	estination ?			
A	······			
Q What is the capital of Sikkim ?				
A				
Q Which is the common language spoken their ?				
A				
Q Can you please tell me how do they greet ? (in their common language :hello, how are you ?)				
Α				
Q What is the famous food o	of Sikkim ?			
A				
Q Which are the famous tourist places of the state ?				
A				
Q How was the weather?				
A				
Q What is special about Sikk etc)	im? Why should others visit it? (place, food, shopping			
Α				
Q Did you enjoy your E- TRIF	?			

Task 3: Managing our Accounts(sample)

S.NO	THINGS PURCHASED	COST
1	SCARF	50/-
2	JEWELLERY	135/-

S.NO	PLACES I VISITED	COST
1.	ROPEWAY	225/-
2.	NATIONAL PARK	170/-

Now write the numbers ,number names and
expand them

50 - fifty

5 tens+ 0 ones = 50 + 0

135 – one hundred thirty five

1 hundred +3 tens +5 ones = 100+30+5

Largest number

Smallest number

TASK 6 -Shopping time (sample)











DETAILED INSTRUCTIONS

Holidays Homework will be a part of the assessment process.

IF MAKING A VIDEO

- 1. You are a reporter.
- 2. Dress like people in your state
- Interview your family members (who are from the same state/ have been there)
- 4. Add the following items to your video:
- a. Interview of family member
- b. Map of the state
- c. Mention the capital
- d. Few phrases of their native language
- e. Hindi (6-8 lines poem about the state)
- f. Famous food/drink
- g. Wear the traditional dress(use available material to recreate)
- h. Some tourist places
- i. Sing a few lines of their folk song (task-4)
- j. Add a few steps of their dance form(task-5)
- k. Any special thing about the state(task 6)
- 5. Use the interview sheet given for your help.
- 6. You can use both Hindi and English language in your video.

How to submit?

- 1. Make the video on your phone.
- 2. Open youtube app
- 3. Click on the camera/video option
- 4. Choose your file
- 5. Add title(name, class, state)
- 6. Click on upload
- 7. Click on share option
- 8. Share only the YouTube link to the class teacher.
- 9. Click on the link given to find an audio-video help to follow the steps given:

Link: https://drive.google.com/file/d/1cKQNjN5p
Cz9cOtZxzOBSvZX7AedOJ6TW/view?usp=shari
ng

NOW ADD THIS LINK IN THE WORD FILE and PPT USING MICROSOFT OFFICE ID.

IF WORKING IN A SCRAP FILE

Please use scrap file <u>only if</u> you cannot make the video.

- 1. Use the interview schedule given below, fill it and paste/write in the scrap file.
- 2. Add the pictures of the following in your scrap file:
- a. Interview of family members
- b. Map of the state
- c. Mention the capital
- d. Few phrases of their native language
- e. Hindi (6-8 lines poem about the state)
- f. Famous food/drink
- g. the traditional dress
- h. Some tourist places
- i. Add a line/paragraph of their folk song

- j. Paste picture of their dance form
- k. Any special thing about the state

How to submit?

- 1. Click pictures of all the pages of the scrap file.
- 2. Combine the pictures to make a video
- 3. Share the video to the class teacher.

All the students (even if you choose to make a video) have to complete the following five sheets in Microsoft office Word/ PPT (use the template given on the website- make changes and submit) using your Microsoft id and password (to be given by the class teacher).

89

S

S0

\$0 \$0 \$0 \$0 \$0

- 1. Interview Sheet- in the word document (task 1)
- 2. Hindi Self composed poem-in the PPT (task 2)
- 3. Manage my account sheet-in the word document (task 3)
- Picture collage- in the PPT (task 7) 4.
- 'Ek Bharat Shreshth Bharat' Worksheet- in the word document

HOPE THAT WE WILL ALL ENJOY THIS E-TRIP.

STAY HAPPY

STAY SAFE AND

KEEP SMILING

