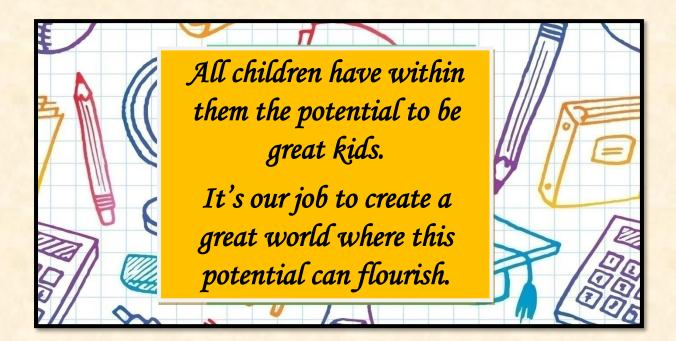


CLASS IV

## **SESSION** 2020-21



#### **Dear students**

You all must be super excited about your Summer Vacation, as now, you have more free time to do the things that you like the most. There are no classes early in the morning and you can enjoy working at your own pace. But remember, holidays are also an important time to do the most fruitful learning and nurturing skills. So, here are some wonderful activities that you need to do in each subject to ensure that the learning becomes fun while enhancing your creativity and broadening your horizons by doing research on various concepts being given.

# General guidelines for the holiday homework .....

- Read the instructions given with each subject carefully and do the work accordingly.
- Make sure that you do the work in a good handwriting and present the same creatively.
- Please note that the Holiday Homework will be assessed for each subject as follows:-Total Marks - 5

Presentation	– 2 Marks
Content	– 2 Marks
Creativity	– 1 Mark

• We have attached herewith a schedule for you which will surely help you plan your day in a fruitful way, while ensuring that you are able to complete your holiday homework without any hassles. Do ensure that you follow the same.

So, are you ready to enjoy these interesting activities?????? Get, Set, Go.....

## My Holiday Homework Planner Class-IV

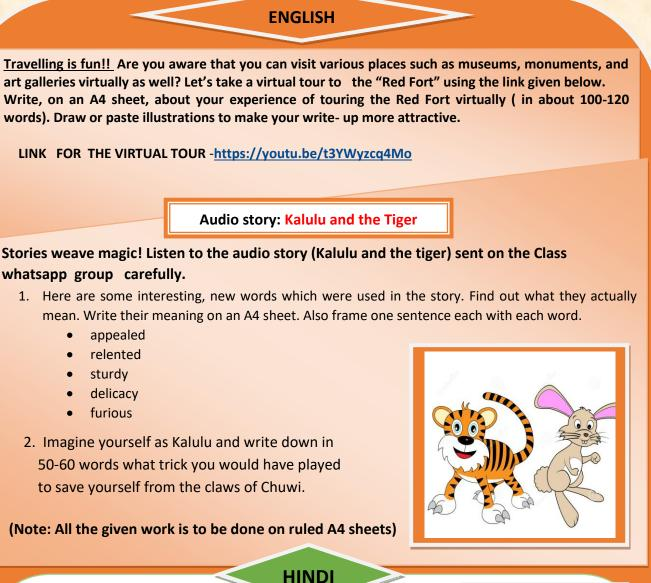
MONDAY	TUESDAY	WEDNESDAY	THURSDAY	FRIDAY
<u>10:30 am to 11 am</u> English HHW Task	<u>10:30 am to 11 am</u> English HHW Task	<u>10:30 am to 11 am</u> English HHW Task	<u>10:30 am to 11 am</u> English HHW Task	<u>10:30 am to 11 am</u> English HHW Task
<u>11 am to 11:30 am</u> Mathematics HHW Task	<u>11 am to 11:30 am</u> _Hindi HHW Task	<u>11 am to 11:30 am</u> Mathematics HHW Task	<u>11 am to 11:30 am</u> _Hindi HHW Task	<u>11 am to 11:30 am</u> Mathematics HHW Task
<u>11:30 am to 12 noon</u> Science HHW Task	<u>11:30 am to 12 noon</u> Social Science HHW Task	<u>11:30 am to 12 noon</u> Science HHW Task	11:30 am to 12 noon Social Science HHW Task	<u>11:30 am to 12 noon</u> Science HHW Task
<u>After Dinner</u> Read a story book	After Dinner Read a story book	<u>After Dinner</u> Read a story book	After Dinner Read a story book	<u>After Dinner</u> Read a story book
		Saturday & Sunday		




## -----

**Relax and have fun** 

Page 2 of 5





"एक भारत, श्रेष्ठ भारत"

देश हमारा है महान



सुंदर स्मारक, दर्शनीय स्थान है इसकी शान इन्हें स्वच्छ रखना है हमारा धर्म स्वच्छ भारत अभियान है हमारा कर्म "

आपने राष्ट्रीय स्मारक लालकिले की सैर की | खूब मज़ा भी आया होगा | अब, यह बताएँ कि एक नागरिक के रूप में आप अपने देश के स्मारकों को किस प्रकार साफ़-सुंदर रख सकते हैं ? अपनी बात को ४-५ वाक्यों में A-४ शीट पर लिखें व चित्र से सजाएँ।

दिल्ली की पहचान राष्ट्रीय धरोहर 'लालकिला' आपने आभासी यात्रा में देखा। ऐसे ही उत्तर पूर्व के राज्य सिक्किम की आभासी यात्रा करें।वहाँ की राष्ट्रीय धरोहर" दुबडी मोनास्ट्री" (DUBDI MONASTERY) की सैर करें । दोनों स्मारकों की स्वच्छता, रख रखाव की तुलना ४-५ वाक्यों में करें । अपने कार्य को चित्रों से सजाएँ | Link for the Virtual Tour https://www.youtube.com/watch?v=OPkUfFaDNRw

#### **MATHEMATICS**

### **SCIENCE**

#### All Living things create patterns

Some patterns we can see while others are invisible to the naked eyes. Butterflies, plants and animals are all secretly structured. We can find patterns on the leaves of a plant and also on the body of animals. Let's take a virtual tour to zoo.

Click on the following links to explore

'National Zoological Park', Delhi.

https://www.youtube.com/watch?v=0LrMnsOi9J c

https://www.youtube.com/watch?v=xhVuA7X1v gl

- 1. Make a beautiful collage to show natural patterns on the bodies of animals by pasting pictures of different animals.
- 2. Paste five leaves showing different patterns.
- 3. Create a beautiful pattern using cuttings from origami sheet.

## Let's Meet Some New Friends!!!


Click on the following links to take a virtual tour to a place where animals have always been in lockdown so that we can meet them whenever we want. Yes, you guessed it right. It's the Zoo of Delhi.

#### 'National Zoological Park', Delhi.


<u>https://www.youtube.com/watch?v=0</u> <u>LrMnsOi9Jc</u>

Prepare **flash cards** for **any two** animals of your choice with the following details: Name of the animal, its natural habitat, its type on the basis of the food it eats, way of reproduction and movement.





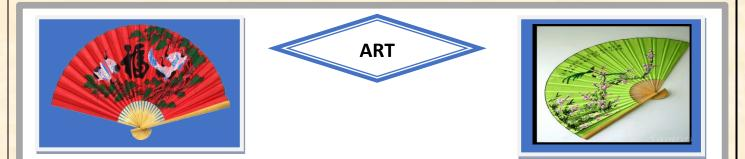
## **SOCIAL SCIENCE**



Delhi-The heart of our country, has beautiful historical monuments. The city is always bustling with people from all over the world. But in this lockdown situation the monuments stand alone without any visitors. Let's go on a virtual visit to the Red Fort and dig out some information from our glorious past. Follow the link given below for a virtual visit to Red Fort of Delhi. https://youtu.be/t3YWyzcq4Mo

Make a travel brochure on Red Fort.

- It should have information and pictures of any 5 building structures inside the complex.
- You may use an old card, old calendar or cardboard to design your brochure.



Search the internet and find out information about the various art forms (Visual or Performing) prevalent in Sikkim, one of the cleanest states in India.

The information will be required for the project work which will be done in the Art class after the Summer Vacation.